## Health Coverage PORTAL™

by Mark Farrah Associates

1

SHCE (Supplemental Health Care Exhibit) & MLR Annual Data provides online access to state-by-state financials as well as segment-by-segment enrollment and is particularly useful for analyzing Individual, Small Group and Large Group health business. Insurance companies file the SHCE in April as a precursor to submitting annual MLR rebate reports to the Department of Health and Human Services in July. The HHS MLR reports present final MLR calculations for Individual, Small Group and Large Group business and report total dollar rebate disbursements that plans paid when MLR thresholds were not met for the year.

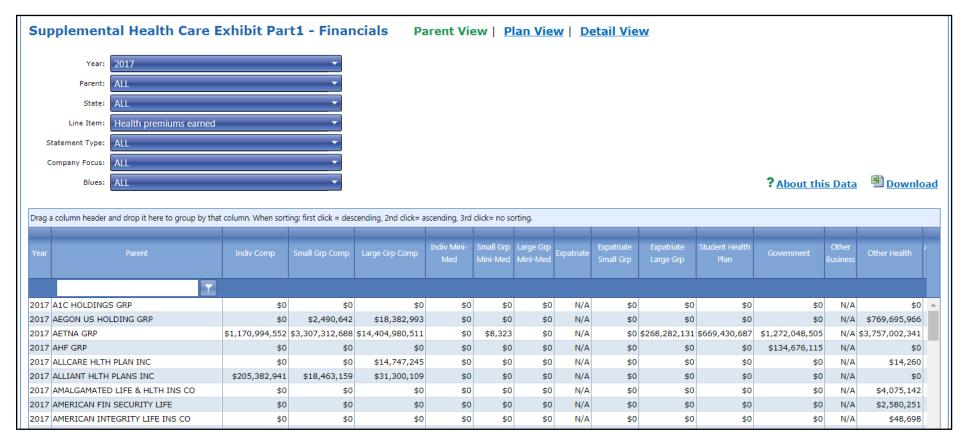
Our online tables present SHCE & MLR Annual Data in an easy-to-use, comparative database format.

- With SHCE Data, analyze covered lives, number of policies and number of groups written for Individual, Small and Large Group, Expatriate, Student Health Plans, and Government Programs grouped by Parent, Plan and State
- SHCE Data provides detailed revenue and expense line items with preliminary Medical loss ratios (MLRs), giving you insights about plans that won't likely meet government thresholds, those required to pay rebates
- > HHS MLR summary data presenting enrollment, financials, risk corridors, final MLRs and rebate disbursements paid
- > HHS MLR reports include performance data for California managed care plans otherwise not reporting through the NAIC
- All tables include easy-to-use dropdown filters and "Download to Excel"
- Subscription options include Current Year, Three-Years and All Years from 2010 to current

Call **724-338-4100** or email <u>info@markfarrah.com</u> for current pricing information or to schedule an online demo.

Mark Farrah Associates ★ Call us at 724-338-4100 to learn more about SHCE & MLR Annual Data in Health Coverage Portal <sup>TM</sup>

\*Visit the product page on our website to view an informational video.



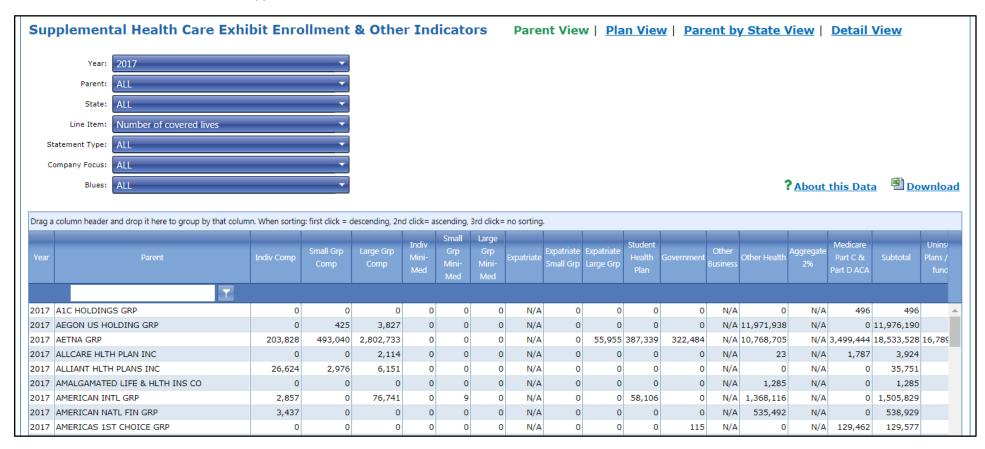
## Supplemental Health Care Exhibit Data - - Query-driven

- Query the database using tables with "drop-down select" filters
- Toggle between Parent, Plan or Detail View
- Click on column headers to sort ascending descending order
- Drop and drag to "group" data by column
- Download to Excel

Mark Farrah Associates ★ Call us at 724-338-4100 to learn more about SHCE & MLR Annual Data in Health Coverage Portal <sup>™</sup>

Or

★ Visit the product page on our website to view an informational video.



## Supplemental Health Care Exhibit Data - - Parent, Plan and Detail Views of the Data

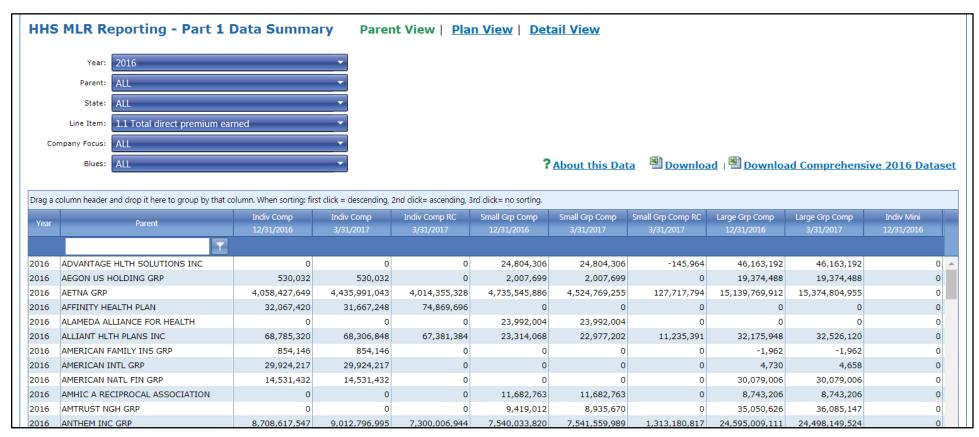
Mark Farrah Associates ★ Call us at 724-338-4100 to learn more about SHCE & MLR Annual Data in Health Coverage Portal <sup>™</sup>

Or

\*Visit the product page on our website to view an informational video.

3





Mark Farrah Associates ★ Call us at 724-338-4100 to learn more about SHCE & MLR Annual Data in Health Coverage Portal <sup>TM</sup>

4

Or

\*Visit the product page on our website to view an informational video.



## HHS MLR Data - - MLR & Rebate Calculation - Comprehensive Health Coverage for Individual, Small Group and Large Group

Mark Farrah Associates (MFA) provides market analysis products for analyzing health insurance business. Our portfolio includes Health Coverage Portal <sup>™</sup>, Med Supp Market Data, SHCE & MLR Annual Data, Health Plans USA <sup>™</sup>, Medicare Business Online <sup>™</sup>, Medicare Benefits Analyzer <sup>™</sup>.

0.00

0.00

0.00

0.00

0.00

0.00

2016

TRANSAMERICA LIFE INS CO

86231

SC

Mark Farrah Associates ★ Call us at 724-338-4100 to learn more about SHCE & MLR Annual Data in Health Coverage Portal <sup>™</sup>

\*Visit the product page on our website to view an informational video.